## ACOUSTIC MITIGATION PROGRESS



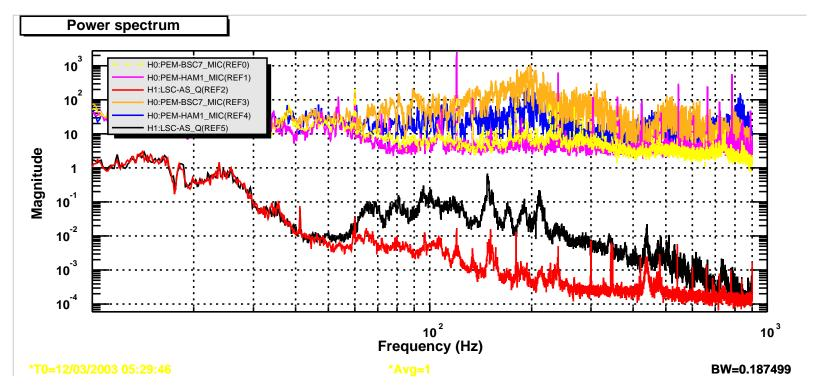
**Robert Schofield, University of Oregon** 

Doug Cook, Akiteru Takamori, LHO Jonathan Kern, Joe Kovalik, LLO

AND MANY OTHERS

#### **PROBLEM Red** shows coherence between H1 and H2 AS\_Q over 12h during S2 Coherence 0.3 H2:LSC-AS\_Q / H1:LSC-AS\_Q H0:PEM-BSC7\_MIC / H2:LSC-AS\_C 0.25 0.2 Coherence 0.15 0.1 0.05 0 300 500 600 100 200 400 700 800 900 0 Frequency (Hz) Avg=400 T0=09/03/2003 02:15:00 BW=0.0117178 Blue shows coherence between microphone near 4k dark port and 2k AS\_Q

Noise played through speaker during S2 indicated that all three interferometers were close to being limited over a broad frequency range by acoustic coupling

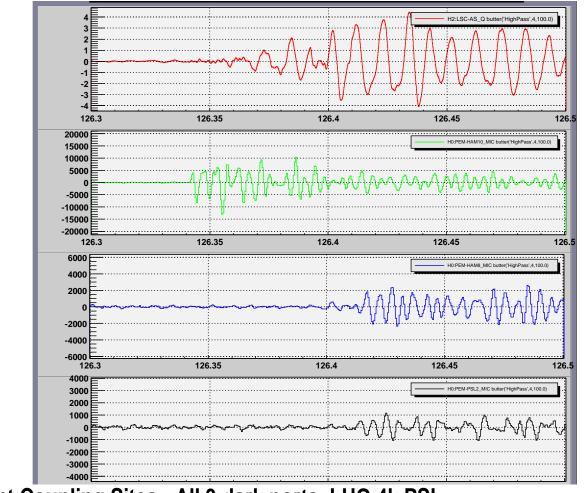


Black: AS\_Q with noise; Red: normal; Orange: mic with noise; Yellow: normal

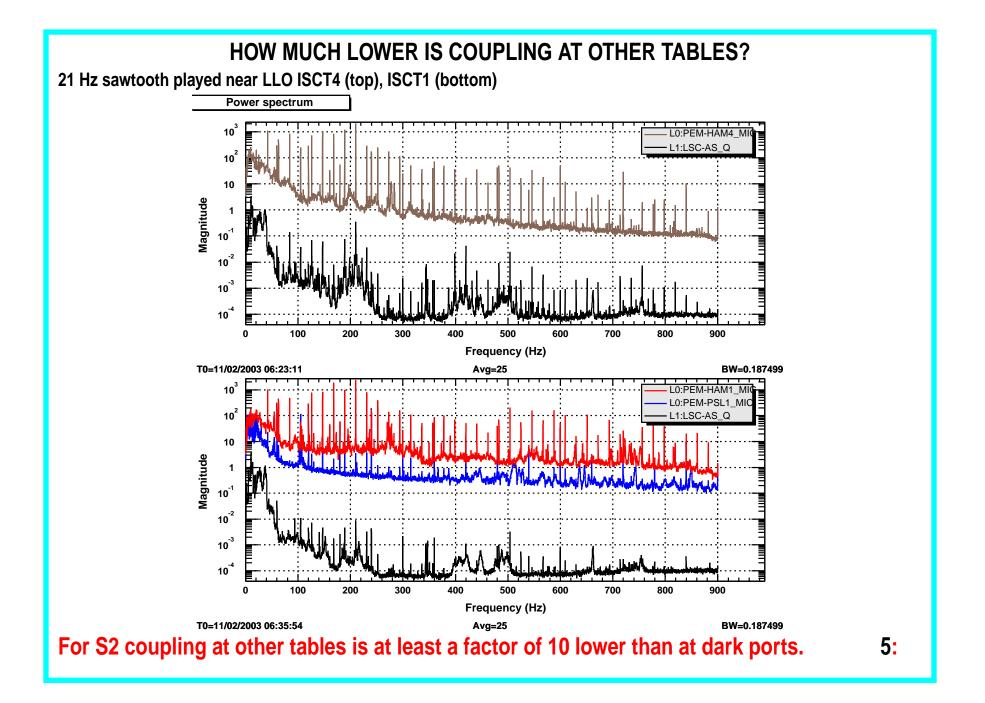
We would like to reduce acoustic-seismic contribution to noise by 100 to 1000

## HOW COUPLING SITES WERE IDENTIFIED

Burst propagation delays:

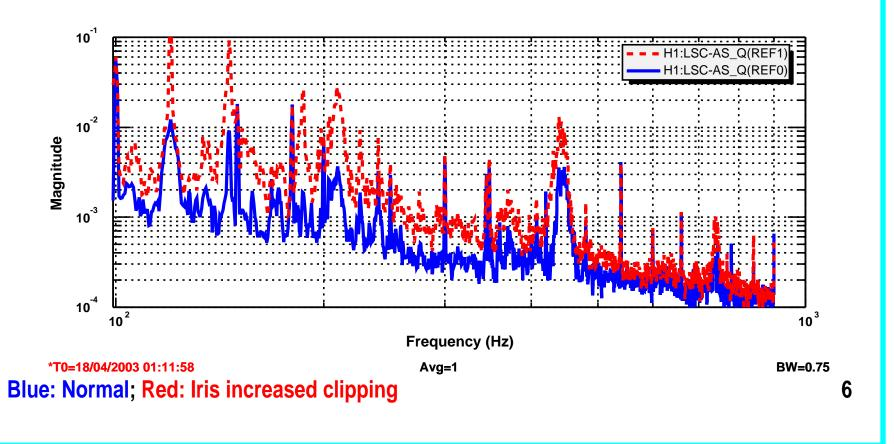


Predominant Coupling Sites : All 3 dark ports, LHO 4k PSL



# MAIN COUPLING MECHANISM: clipping modulated by acoustic excitation.

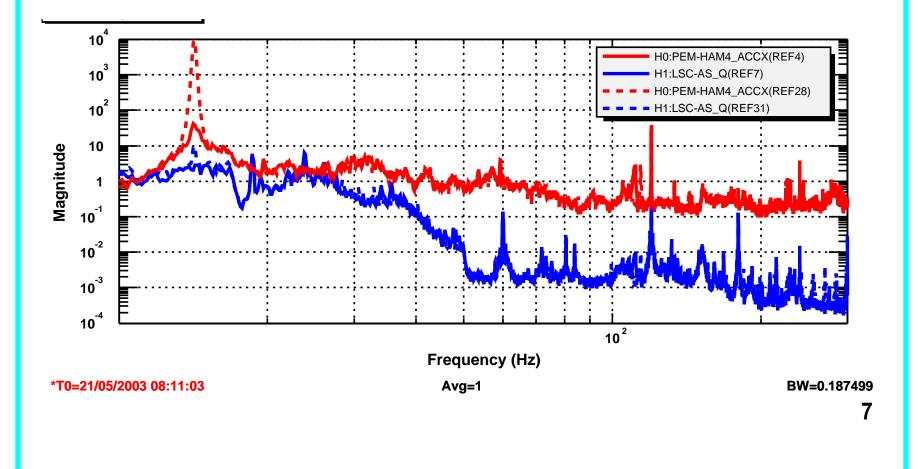
<u>Evidence</u>: acoustically excitable peaks in GW channel gradually increase as an iris on the dark port table is closed (see periscope peak just above 200 Hz). Calibration lines at harmonics of 50 Hz do not increase.



No evidence for parasitic interferometry noise from backscattering.

#### Red: Accelerometer on Dark Port Table; Blue: AS\_Q

Solid: Normal; Dashed: Shaker shaking table at 14 Hz (sway resonance)



## **ACOUSTIC SOURCES**

#### S2 LVEA sound levels are similar to those of an average residence

Location	dBC
near LHO 2k dark port, outside of ISCT10	50
near LHO 4k dark port, outside of ISCT4	53
near LHO 2k reflected port, outside of ISCT7	56
1m from ajar electronics rack	59
1m from closed electronics rack	57
1m from vacuum pipe feed-through into mechanical room	56
mechanical room	65-70
bay between mechanical room and LVEA	52

**Continuous sources:** mostly HVAC and electronics fans

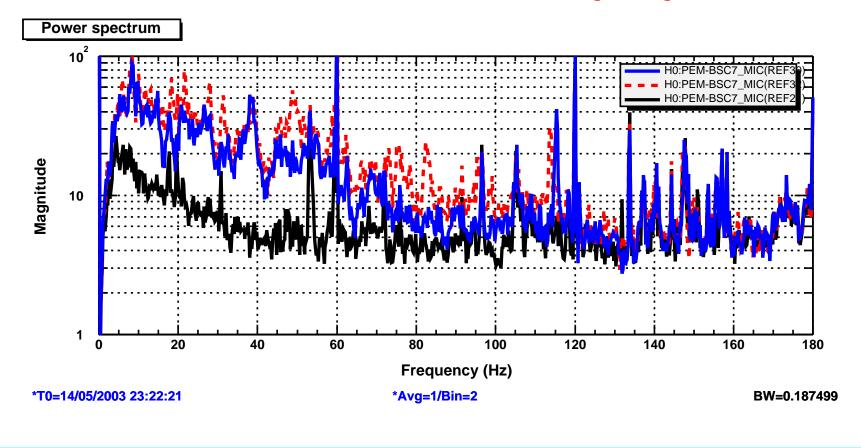
Transients: building relaxation, airplanes etc.; these are hard to control and comparable in loudness to our fans etc.

For Burst Group analysis there isn't much to gain by reducing our lab sound level. However, continuous acoustic sources are important for the Stochastic Group.

### LOUDEST CONTINUOUS SOURCES: HVAC below 100 Hz, electronics cabinets above.

Rattling ducts may contribute to HVAC noise

Black: HVAC off, LVEA mic; Blue: HVAC on; Red: hand rattling of single walled duct.



## **PROPAGATION FROM SOURCE TO COUPLING SITE**

Speaker on floor outside LLO triple PSL enclosure: comparison of inside to outside sensors

Frequency Hz	Microphone: Outside/ Inside	Accelerometer: Outside/ Inside
100	29	17
200	114	89
500	111	67
800	100	100

Enclosures appear to reduce table acceleration as well as sound pressure level.

Signal seems to travel predominantly through the air.

## **MITIGATION PLANS**

#### I. REDUCE COUPLING (factor of 10 to 20)

A. Clipping

- 1) Eliminate some clipping sites (e.g. EO shutter)
- 2) Larger optics where needed; lighter mounts for higher resonant frequencies
- 3) Damp mounts and dumps etc.
- 4) New periscopes with higher frequency resonances and damping
- 5) Reduce table resonances around 100 Hz
- B. Backscattering from table (out of prudence we haven't seen coupling) 1)Rigid legs or float table

#### II. ACOUSTICALLY ISOLATE WORST COUPLING SITES (factor of 10 to 20)


A. Dark port enclosures with internal absorption kits

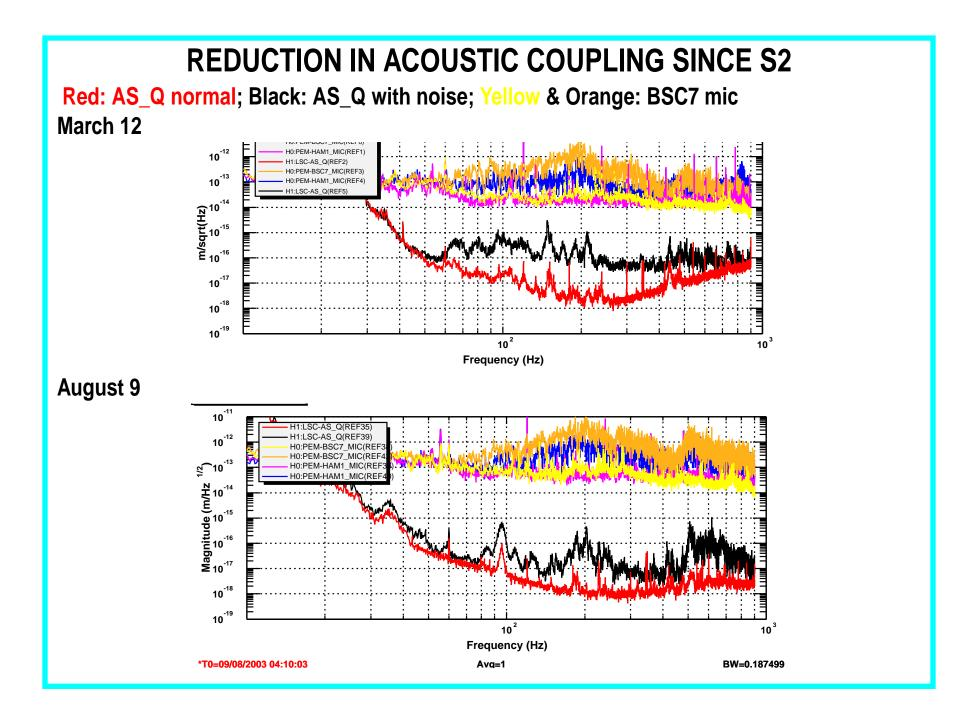
#### III. REDUCE CONTINUOUS SOURCES (factor of 3 to 5)

- A. Remove most electronics cabinets from LVEA
- B. Absorption and damping kits for vacuum electronics cabinets
- C. Damp single walled sections of ducts
- D. Insulate pipe feed through from mechanical room
- E. Insulate PSL chillers

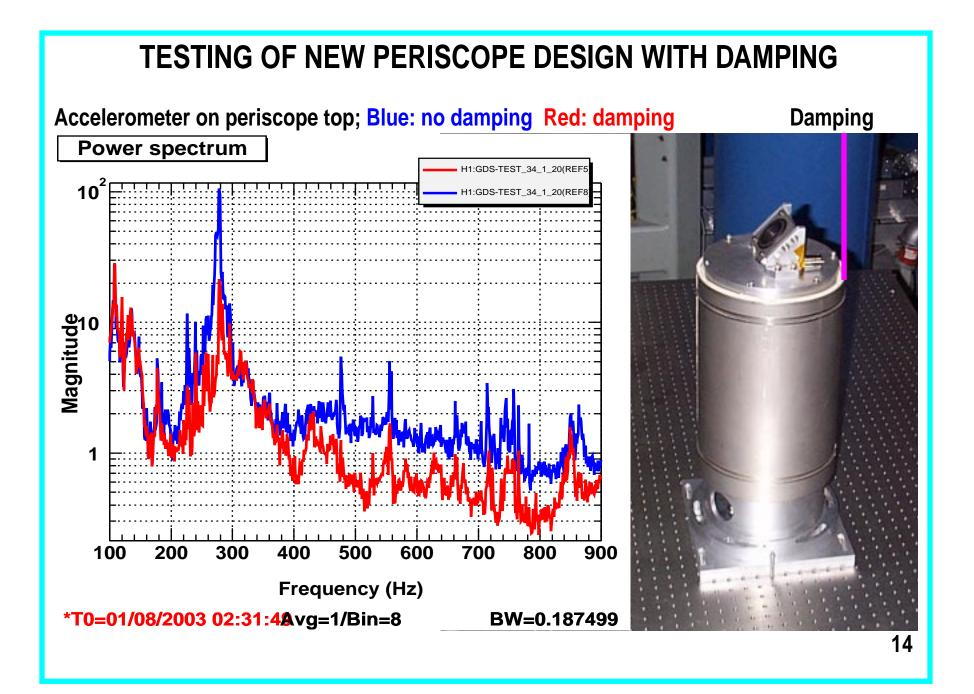
### **CLIPPING MITIGATION SINCE S2**

Replaced the top optic mount on the dark port periscope with a lighter one
Eliminated some small apertures since S2: EO shutter and associated polarizers

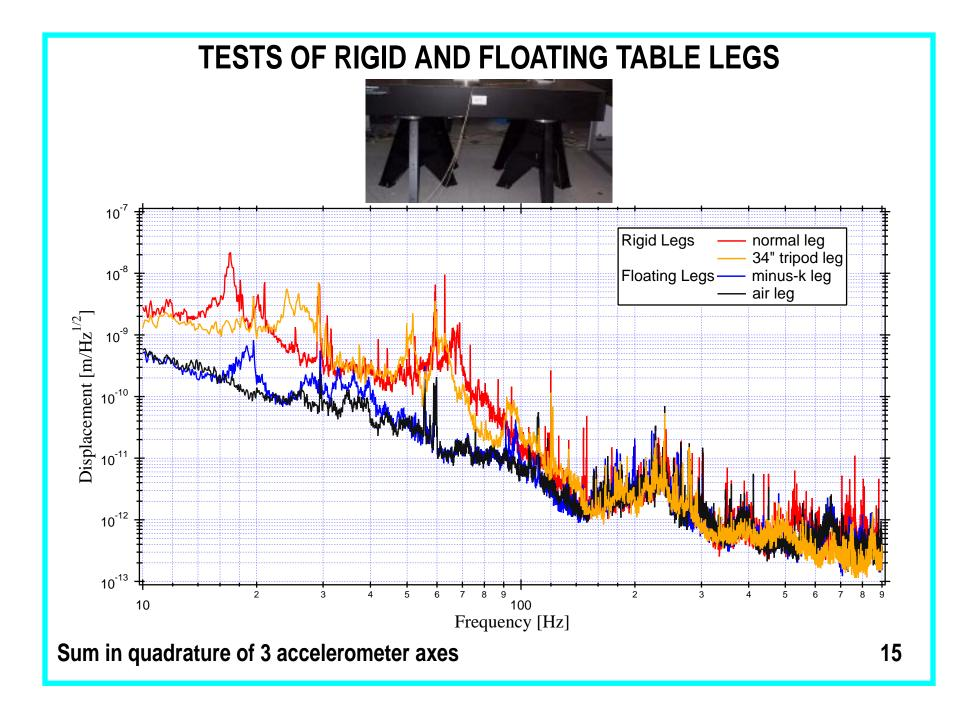




#### LIGO-G030496-00-Z



#### LIGO-G030496-00-Z



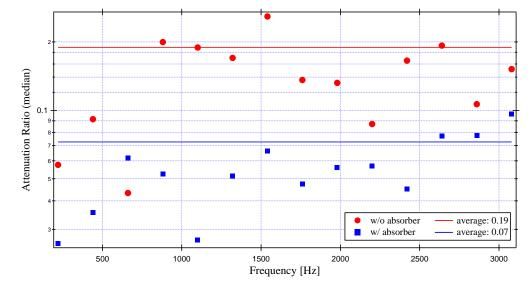
#### LIGO-G030496-00-Z

#### DARK PORT ENCLOSURES WITH ABSORPTION KITS





Enclosure: attenuation factor of about 10 at low f; with absorption kit, 20 to 30



#### **MITIGATION OF CONTINUOUS SOURCES:**

Remove 4k electronics cabinets from LVEA, place 2k cabinets in acoustic enclosures, internal absorption for vacuum cabinets and PSL chiller enclosures.

Damp sections of single walled ducts.

